

Targets

IPSC Targets 5
No-Shoots
IPSC Mini Poppers 2
IPSC Plates
Number of Rounds

12



<u>Time Starts</u> Audible Signal

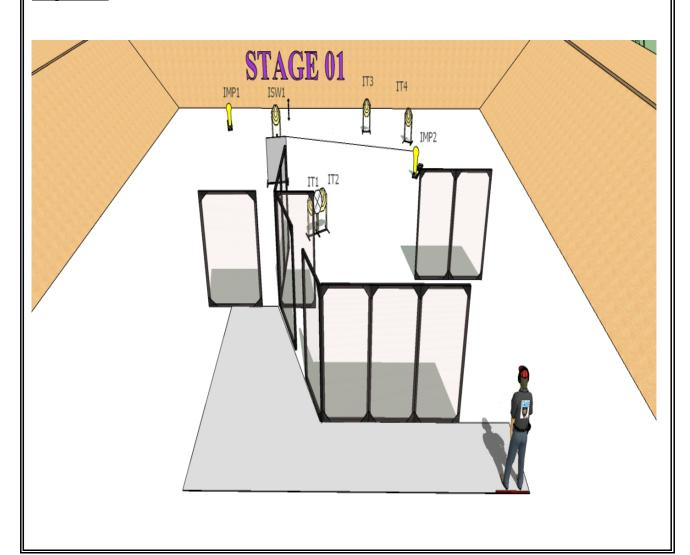
Start position Heels touching the marks at the start position, as demonstrated.

to be scored

Handgun Ready Condition

Procedure Upon signal, engage targets. IPSC Mini Popper 2 activates IPSC swinging Target 1,

which remains partially visible at rest.





<u>Targets</u>

IPSC Targets 10

No-Shoots
IPSC Poppers 4

IPSC Plates

Number of Rounds

24

CORINTH HELLAS 2023

STAGE 02

<u>Time Starts</u> Audible Signal

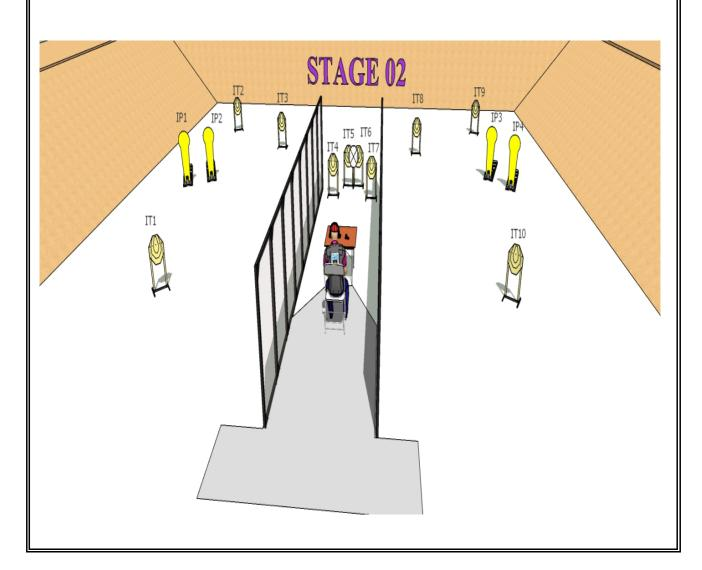
Start position Sitting on the chair, hands on the knees, as demonstrated.

Handgun Ready Condition Handgun flat on the table with champer and magwell EMPTY.

to be scored

All magazines to be used, on the table.

Procedure Upon signal, engage targets.





Targets

IPSC Targets 4
No-Shoots
IPSC Mini Poppers 4
IPSC Plates
Number of Rounds

to be scored 12



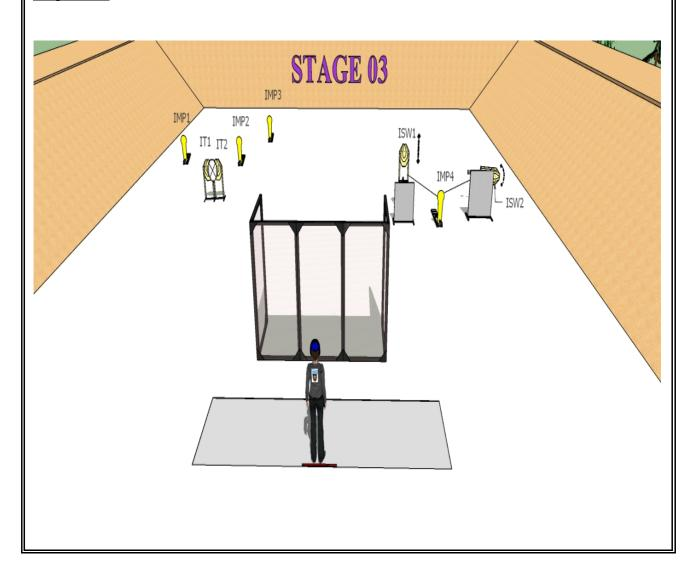
<u>Time Starts</u> Audible Signal.

Start position Heels touching the marks at the start position, as demonstrated.

Handgun Ready Condition

Procedure Upon signal, engage targets. IPSC Mini Popper 4 activates IPSC Swinging Target 1

& IPSC Swinging Target 2, which remain partially visible at rest.





Targets

IPSC Targets 11

No-Shoots
IPSC Mini Poppers 2

IPSC Plates

Number of Rounds

to be scored 24



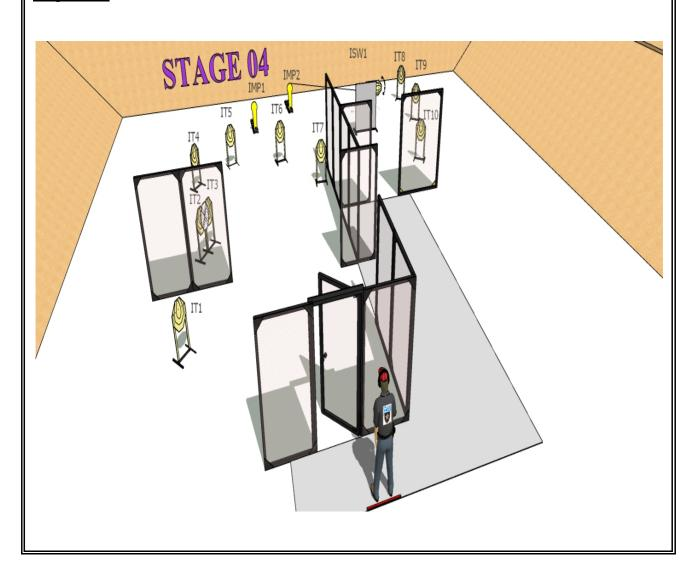
<u>Time Starts</u> Audible Signal

Start position Heels touching the marks at the start position, as demonstrated.

Handgun Ready Condition

Procedure Upon signal, engage targets. IPSC Mini Popper 2 activates IPSC Swinging

Target 1, which remains partially visible at rest.





Targets

IPSC Targets 4
No-Shoots
IPSC Mini Poppers 4
IPSC Plates
Number of Rounds

to be scored 12



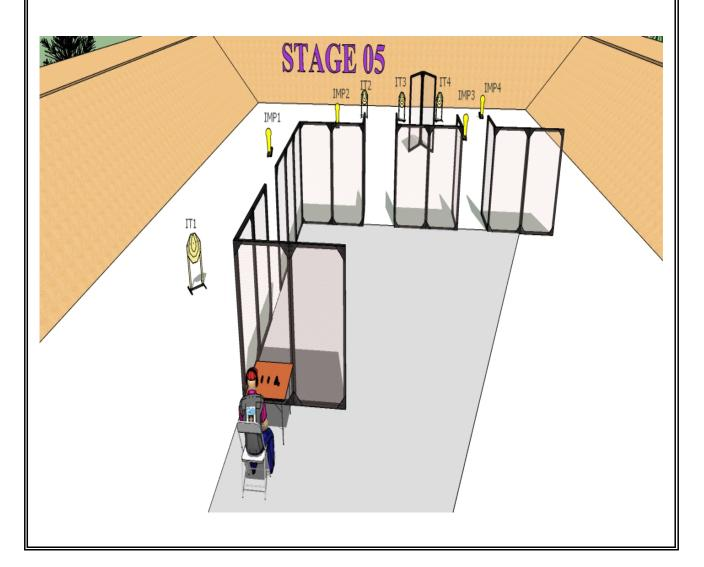
<u>Time Starts</u> Audible Signal

Start position Sitting on the chair, hands on the knees, as demonstrated.

Handgun Ready Condition Handgun flat on the table with champer and magwell EMPTY.

All magazines to be used, on the table.

Procedure Upon signal, engage targets.





Targets

IPSC Targets
No-Shoots
IPSC Mini Poppers
IPSC Plates 2
Number of Rounds

to be scored 32




<u>Time Starts</u> Audible Signal

<u>Start position</u> Heels touching the marks at the start position, as demonstrated.

Handgun Ready Condition

<u>Procedure</u> Upon signal, engage targets.





Targets

IPSC Targets 5
No-Shoots
IPSC Mini Poppers 2
IPSC Plates
Number of Rounds

12

CORINTH HELLAS 2023

STAGE 07

<u>Time Starts</u> Audible Signal

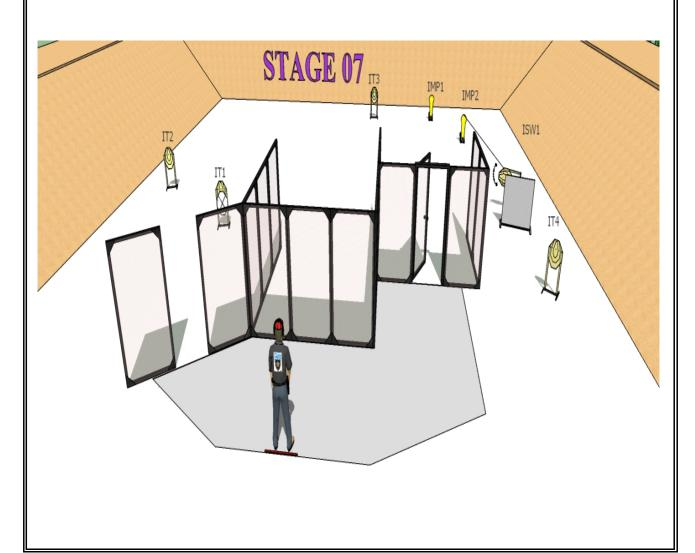
Start position Heels touching the marks at the start position, as demonstrated.

to be scored

Handgun Ready Condition

Procedure Upon signal, engage targets. IPSC Mini Popper 2 activates IPSC Swinging Target 1,

which remains partially visible at rest.





Targets

IPSC Targets 11
No-Shoots
IPSC Mini Poppers 2
IPSC Plates
Number of Rounds

24



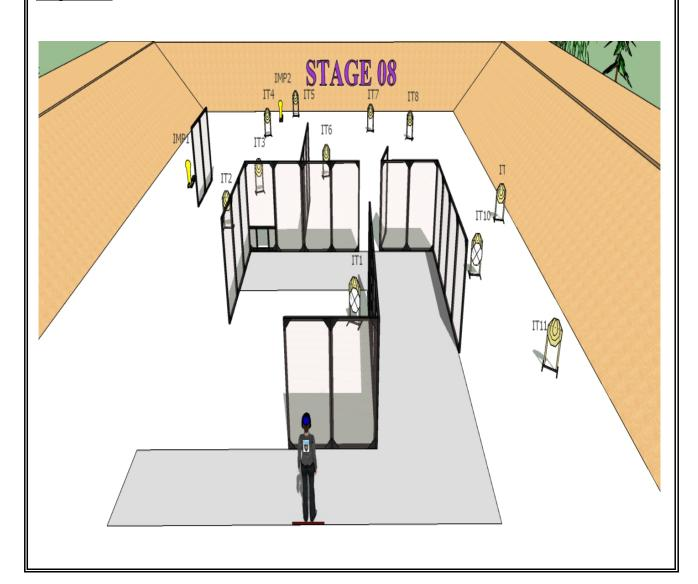
<u>Time Starts</u> Audible Signal

<u>Start position</u> Heels touching the marks at the start position, as demonstrated.

to be scored

Handgun Ready Condition

<u>Procedure</u> Upon signal, engage targets.





Targets

IPSC Targets 4
No-Shoots
IPSC Mini Poppers 4
IPSC Plates
Number of Rounds

tes HELLAS 2



<u>Time Starts</u> Audible Signal

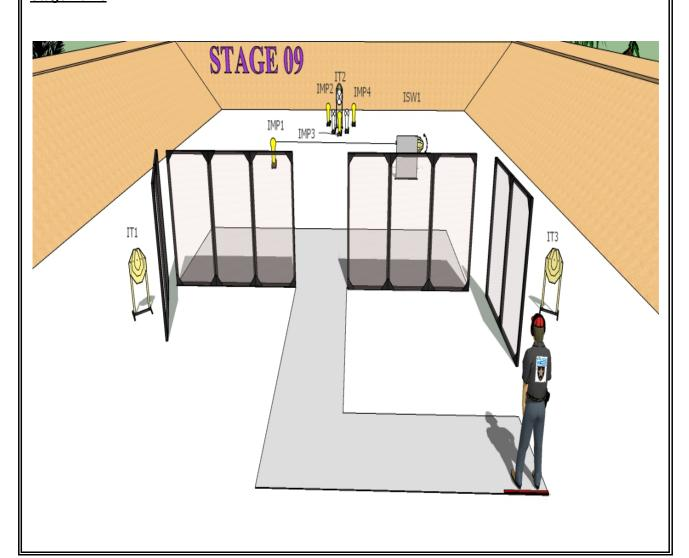
<u>Start position</u> Heels touching the marks at the start position, as demonstrated.

to be scored

Handgun Ready Condition

Procedure Upon signal, engage targets. IPSC Mini Popper 1 activates IPSC Swinging Target 1,

which remains partially visible at rest.





Targets

IPSC Targets 12 No-Shoots
IPSC Mini Poppers
IPSC Plates
Number of Rounds

24



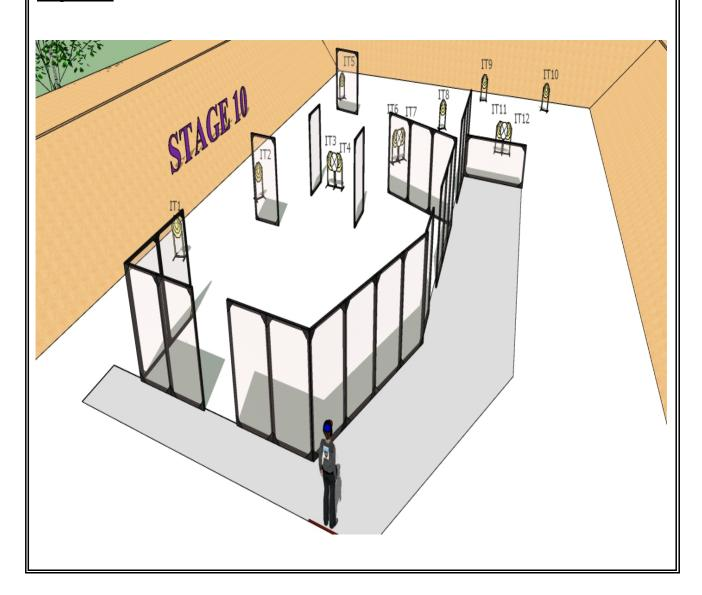
<u>Time Starts</u> Audible Signal

<u>Start position</u> Heels touching the marks at the start position, as demonstrated.

to be scored

Handgun Ready Condition

<u>Procedure</u> Upon signal, engage targets.





Targets

IPSC Targets 5
No-Shoots
IPSC Mini Poppers 2
IPSC Plates
Number of Rounds

to be scored 12



<u>Time Starts</u> Audible Signal.

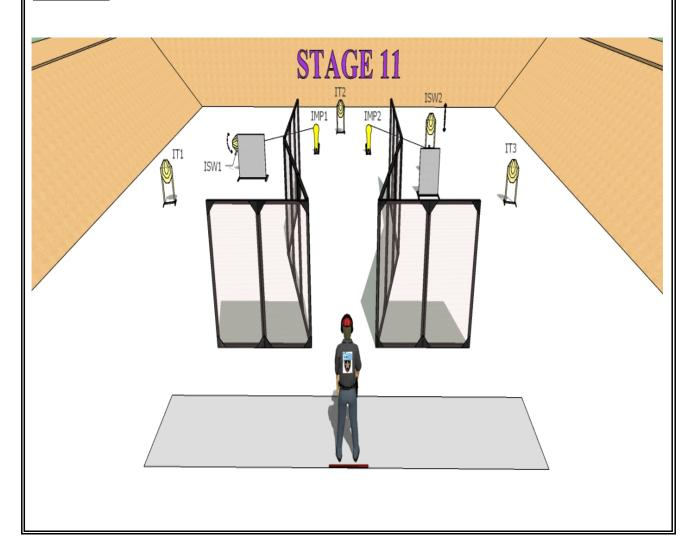
Start position Heels touching the marks at the start position, as demonstrated.

Handgun Ready Condition

Procedure Upon signal, engage targets. IPSC Mini Popper 1 activates IPSC Swinging Target 1,

wich remains partially visible at rest and IPSC Mini Popper 2 activates IPSC

Swinging Target 2, wich remains partially visible at rest.





Targets

IPSC Targets 14 No-Shoots
IPSC Mini Poppers 2 IPSC Plates 2

Number of Rounds to be scored 32



<u>Time Starts</u> Audible Signal

<u>Start position</u> Heels touching the marks at the start position, as demonstrated.

Handgun Ready Condition

Procedure Upon signal, engage targets.





Targets

IPSC Targets 4
No-Shoots
IPSC Mini Poppers 4
IPSC Plates
Number of Rounds

to be scored 12



Time Starts Audible Signal

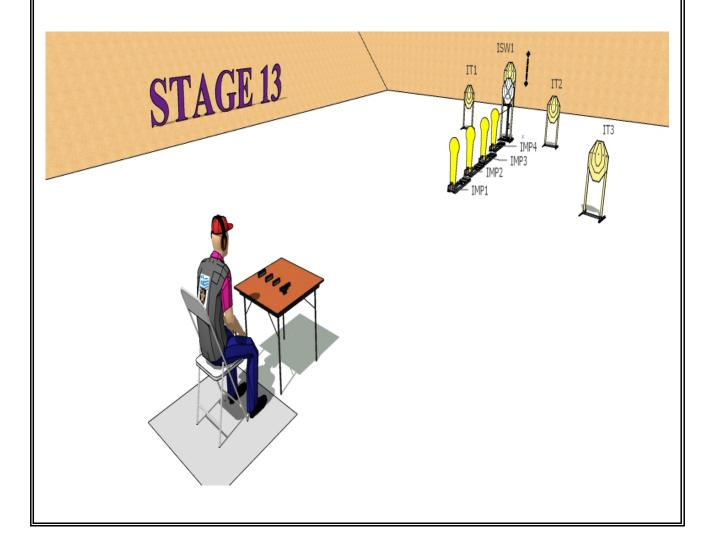
Start position Sitting on the chair, hands on the knees, as demonstrated.

Handgun Ready Condition Handgun flat on the table with champer and magwell EMPTY.

All magazines to be used, on the table.

Procedure Upon signal, engage targets. IPSC Mini Popper 4 activates IPSC Swinging Target 1,

which remains partially visible at rest.





Targets

IPSC Targets 10 No-Shoots
IPSC Mini Poppers 4 IPSC Plates
Number of Rounds

to be scored 24

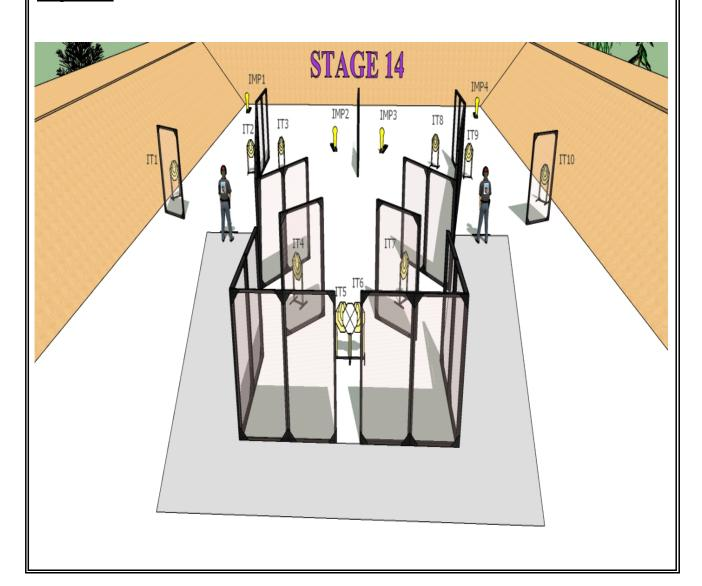


<u>Time Starts</u> Audible Signal

<u>Start position</u> Shoe tips touching the marks at the left or right start position, as demonstrated.

Handgun Ready Condition

Procedure Upon signal, engage targets.





Targets

IPSC Targets 5
No-Shoots
IPSC Mini Poppers 2
IPSC Plates
Number of Rounds

to be scored 12

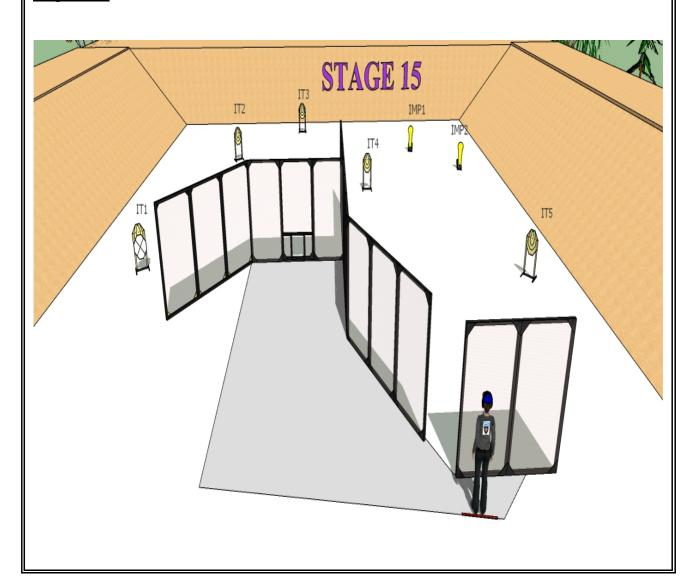


<u>Time Starts</u> Audible Signal

<u>Start position</u> Heels touching the marks at the start position, as demonstrated.

Handgun Ready Condition

Procedure Upon signal, engage targets.





Targets

IPSC Targets 11

No-Shoots

IPSC Mini Poppers 2

IPSC Plates

Number of Rounds

24



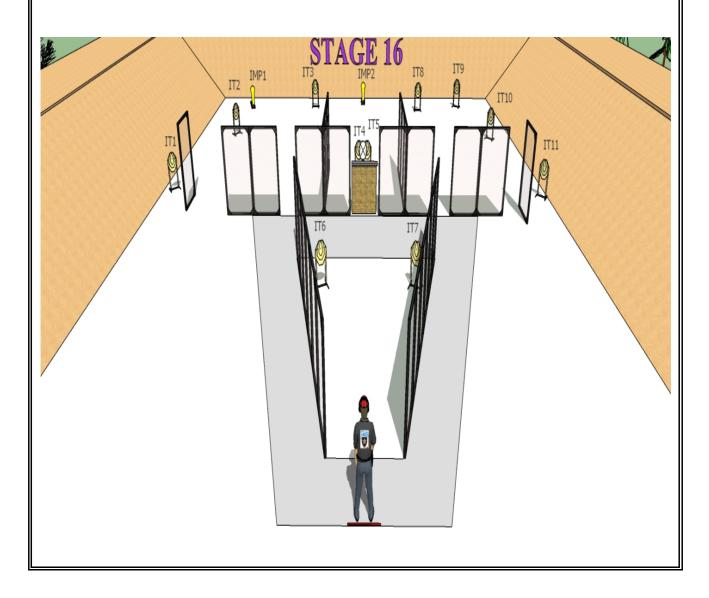
<u>Time Starts</u> Audible Signal

<u>Start position</u> Heels touching the marks at the start position, as demonstrated.

to be scored

Handgun Ready Condition

<u>Procedure</u> Upon signal, engage targets.





STAGE 17



Number of Rounds to be scored 12



Time Starts Audible Signal

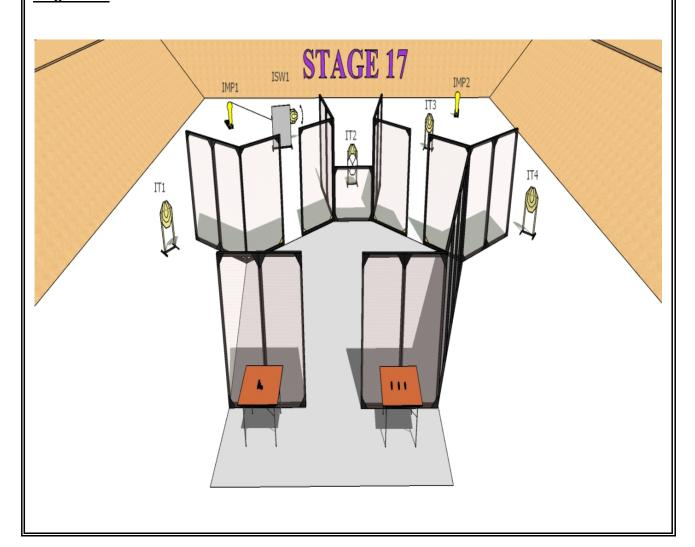
Start position Anywhere into designated area.

<u>Handgun Ready Condition</u> Handgun flat on the left or right table with champer and magwell

EMPTY. All magazines to be used, on the other table.

Procedure Upon signal, engage targets. IPSC Mini Popper 1 activates IPSC Swinging Target 1,

which remains partially visible at rest.





Targets

IPSC Targets 15
No-Shoots
IPSC Mini Poppers 2
IPSC Plates
Number of Rounds

to be scored 32

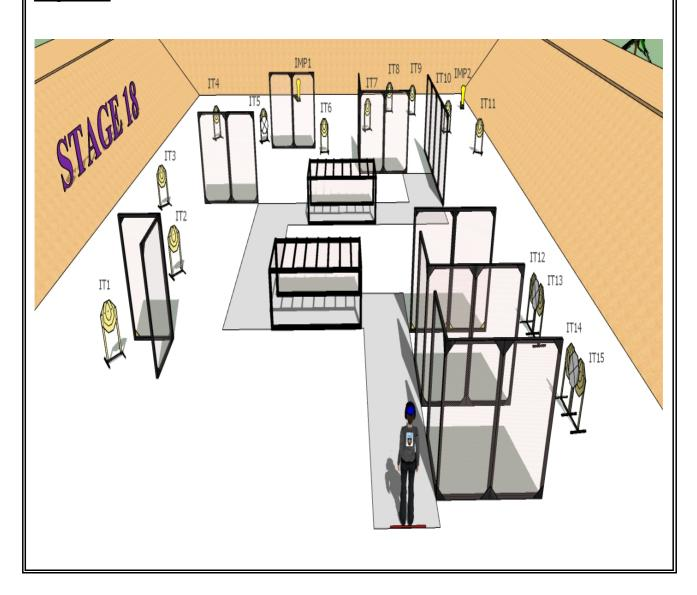


<u>Time Starts</u> Audible Signal

<u>Start position</u> Heels touching the marks at the start position, as demonstrated.

Handgun Ready Condition

Procedure Upon signal, engage targets.





Targets

IPSC Targets 5
No-Shoots
IPSC Mini Poppers 2
IPSC Plates
Number of Rounds

12

CORINTH HELLAS 2023

STAGE 19

Time Starts Audible Signal

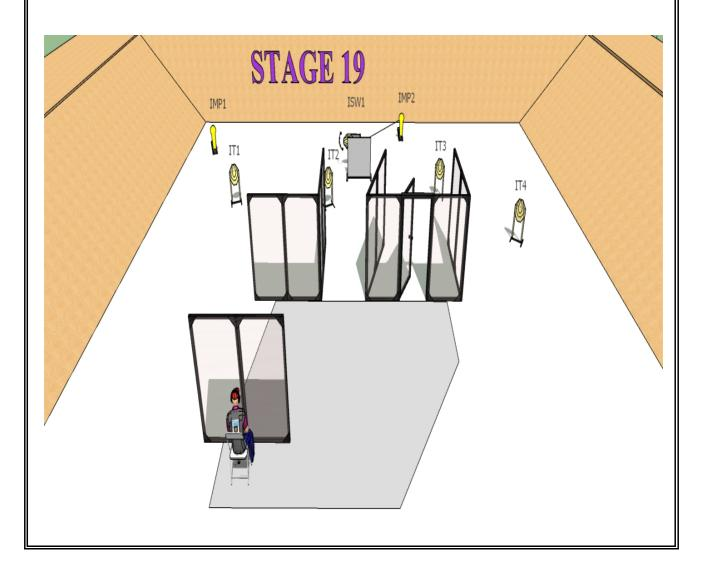
Start position Sitting on the chair, hands holding a newspaper, as demonstrated.

to be scored

Handgun Ready Condition

Procedure Upon signal, engage targets. IPSC Mini Popper 2 activates IPSC Swinging Target 1,

which remains partially visible at rest.





Targets

IPSC Targets 11
No-Shoots
IPSC Mini Poppers 2
IPSC Plates
Number of Rounds

24



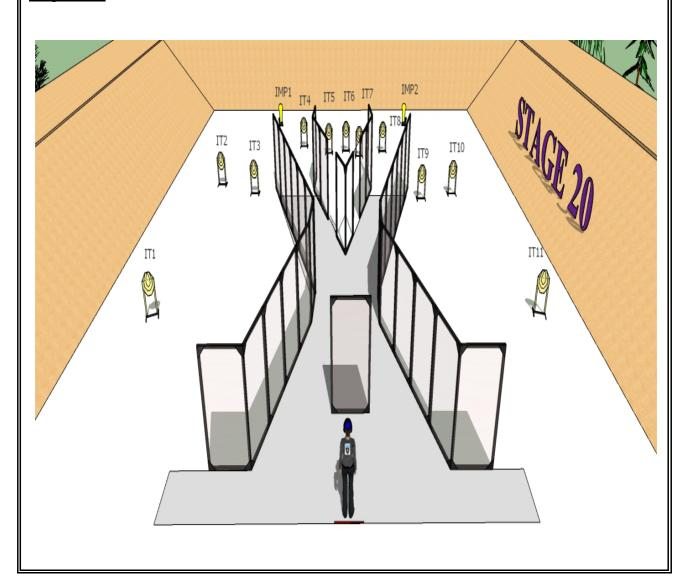
<u>Time Starts</u> Audible Signal

<u>Start position</u> Heels touching the marks at the start position, as demonstrated.

to be scored

Handgun Ready Condition

<u>Procedure</u> Upon signal, engage targets.





Targets

IPSC Targets 6 No-Shoots IPSC Mini Poppers IPSC Plates Number of Rounds

12



STAGE 21

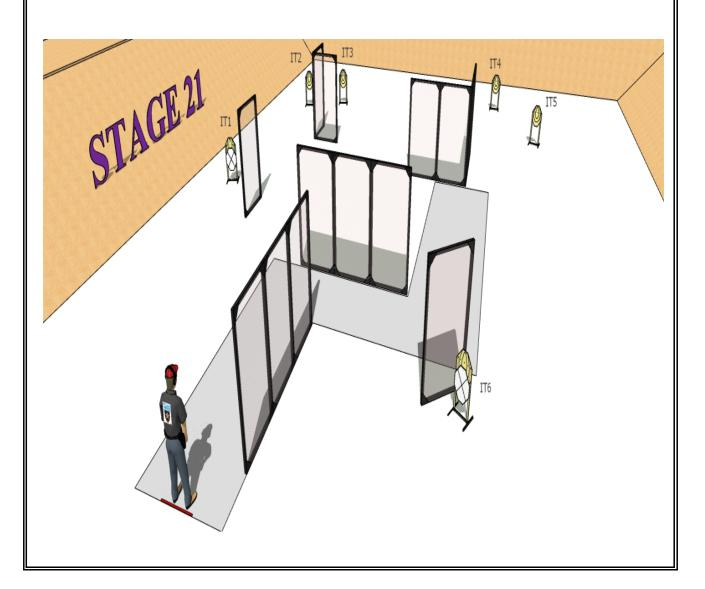
Time Starts Audible Signal

Start position Heels touching the marrks at the start position, as demonstrated.

to be scored

Handgun Ready Condition

Procedure Upon signal, engage targets.





Targets

IPSC Targets 11 No-Shoots
IPSC Mini Poppers 2 IPSC Plates
Number of Rounds

to be scored 24

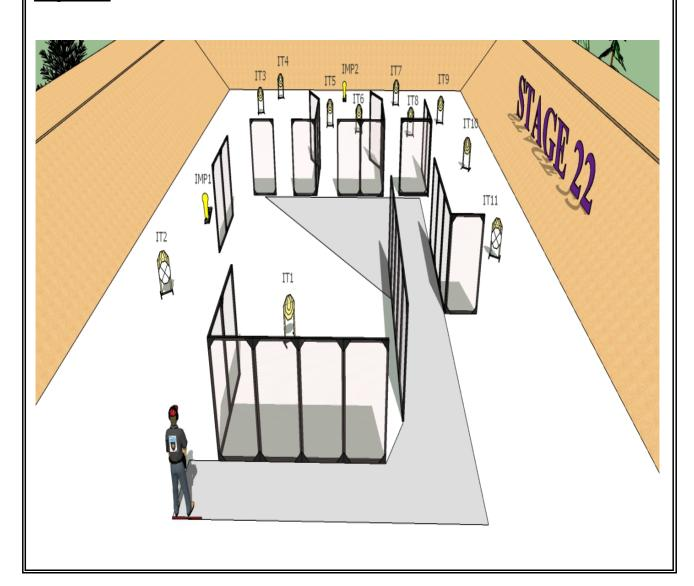


<u>Time Starts</u> Audible Signal

<u>Start position</u> Heels touching the marks at the start position, as demonstrated.

Handgun Ready Condition

<u>Procedure</u> Upon signal, engage targets.





Targets

IPSC Targets 5
No-Shoots
IPSC Mini Poppers 2
IPSC Plates
Number of Rounds

to be scored 12

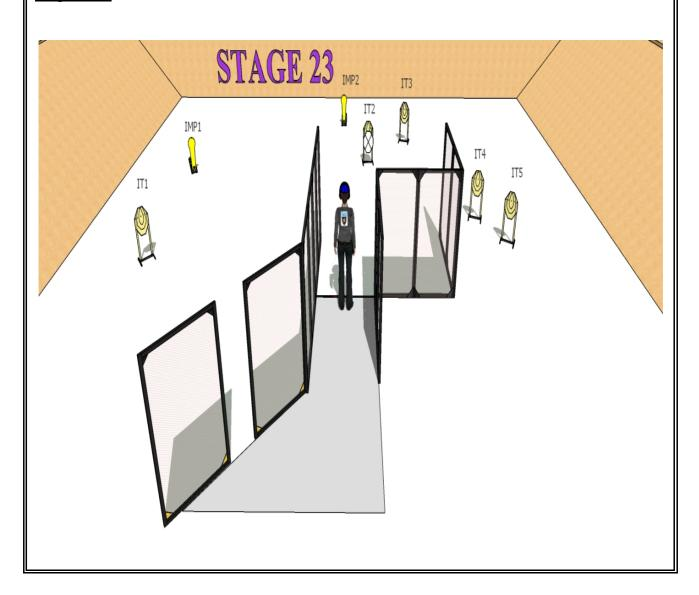


<u>Time Starts</u> Audible Signal

<u>Start position</u> Shoe tips touching the marks at the start position, as demonstrated.

Handgun Ready Condition

Procedure Upon signal, engage targets.





Targets

IPSC Targets 15
No-Shoots
IPSC Mini Poppers 2
IPSC Plates
Number of Rounds

to be scored 32



<u>Time Starts</u> Audible Signal

<u>Start position</u> Heels touching the marks at the start position, as demonstrated.

Handgun Ready Condition

Procedure Upon signal, engage targets.

